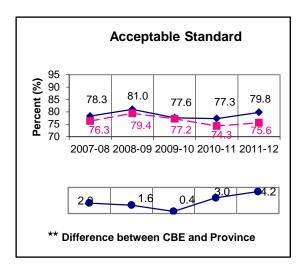
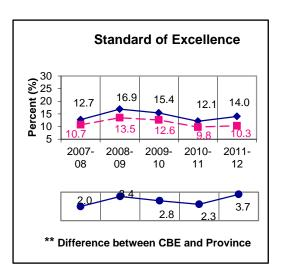
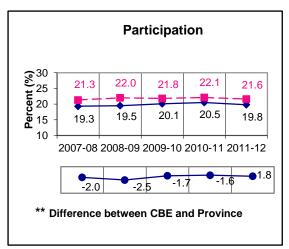
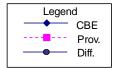
Applied Mathematics 30









NOTE:

A positive difference on the Difference between CBE and Province graph indicates the CBE result is higher than that of the province, whereas a negative difference indicates a lower CBE performance.